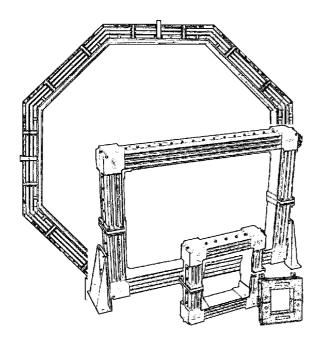


LKP-80

High Current Metering System



Description

The LKP-80 is a high accuracy, "closed-loop" Hall effect system designed to accurately and reliably measure unidirectional dc bus currents up to 80 k amperes. This "system" consists of a two-piece measuring head, which installs around the bus, an electronics unit and two multiconductor cables connecting the two. This model supersedes the following LEM and "Halmar" models: LKC80 and CM7038S.

Application

The LKP-80 is particularly well suited to measure individual as well as total bus currents in Electro-chemical processes including aluminum, chlorine, copper, manganese, titanium, zinc as well as electroplating and coating processes.

Specifications

Input

Full Scale (FS) bus current 80 kA
Based on approved DynAmp Bus Analysis

Output

Voltage scaling 1 mV per bus kA

Voltage full scale 80 mV

Voltage accuracy ± 0.1% of FS **
Current scaling 200 mA per bus kA

Current full scale 16 A Current loop max burden 15 V

Current accuracy $\pm 0.1\%$ of FS ** Repeatability $\pm 0.02\%$ of FS

plus core set ± 0.03% of FS

Linearity (5...100% of FS) \pm 0.03% of FS \pm 0.002% of FS per °C \pm 0.002% of FS per °C

Mains

Available Input Ranges 100V: 85 to 110V RMS

120V: 102 to 132V RMS 200V: 170 to 220V RMS 220V: 187 to 242V RMS 240V: 204 to 264V RMS

Frequency 50Hz.: 45 to 55 Hz. 60Hz.: 55 to 65 Hz.

Power requirements 20 VA / bus kA typical Impact of mains variation on accuracy 20 VA / bus kA typical 100, 120, and 200V: ± 0.001% FS / V RMS

220, 240V:

 \pm 0.0005% FS / VRMS

Isolation

Bus to output 6 kVac for 1 minute with

25 mm air gap

Mains supply to output 1.5 kVac for 1 minute

Mains supply to chassis
Output to chassis
Bus to head structure

1.5 kVac for 1 minute
1.5 kVac for 1 minute
6 kVac for 1 minute with

25 mm air gap

Environmental

Storage temperature

Operating temperature -4 to 131° F

-20 to 55° C -40 to 158° F -40 to 70° C

Storage Humidity 85%, non-condensing Installation Restrictions: Ref. Tech. Bulletin 9907

Physical

Measuring head enclosure IP-649

Measuring head weight 369 lbs. / 180 kg

Electronics unit enclosure IP-54

Electronics unit weight 330 lbs. / 150 kg (Max.) Interconnecting cable(s) 33 Ft / 10 m standard

(Head to Meter Unit) 2 cables

** At DynAmp reference conditions:

77° F ± 4° F (25° C, ± 2° C)

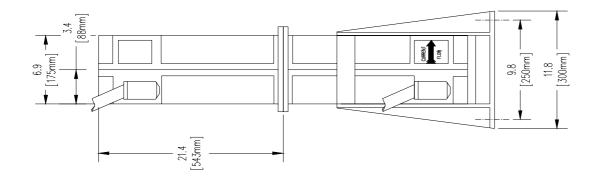
120/240 V RMS. ± 2%, 60 Hz ± 1Hz.

Specifications subject to change without notice

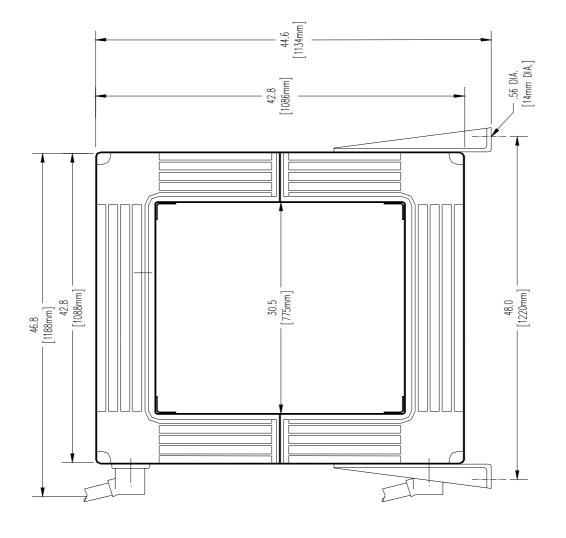




Measuring Head Outline and Mounting Diagram and Information



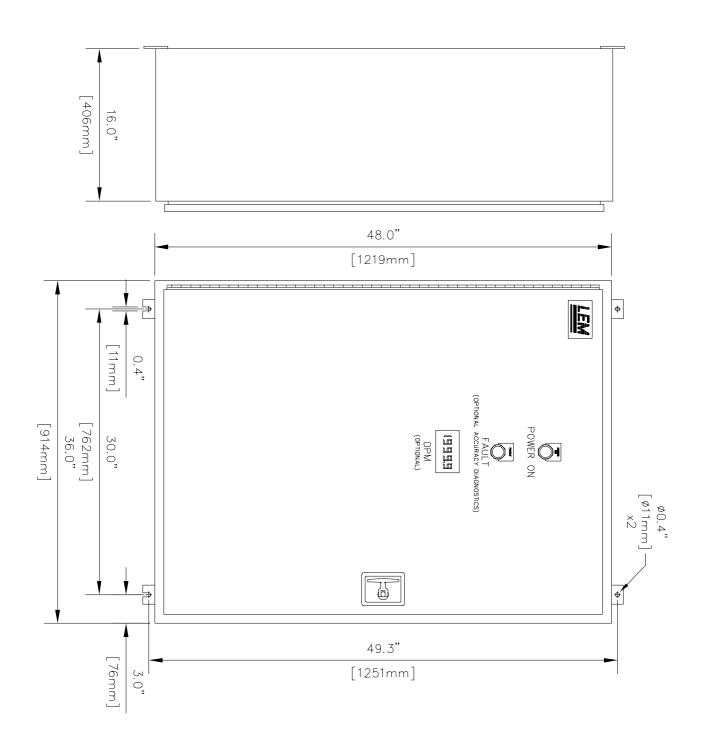
LEFT SIDE VIEW



396 lb. (180 kg)



Metering Unit Outline and Mounting Diagram and Information





LKP-80

Ordering Information

- 1. Specify model LKP-180, item number 42102.
- Specify item number and description of options and or accessories.
- Complete System Worksheet BEN068 and worksheets for options and accessories as required

Standard System Includes

Split apart measuring head

10 meter / 33 feet head to meter connecting cables

Metering Electronics

Operator / installation manual

Calibration result data tables and graphs

One internally mounted shunt

Meter enclosure is to standard IP-54

4 hours operation before final test/calibration

2 year warranty

DynAmp bus analysis of installation location

(subject to availability of customer drawings)

Weather resistant shipping crate

Options

Accuracy Diagnostics:

Provides an SPDT relay output if a channel amplifier or power supply voltage is out of normal range. Detects errors due to excessive or reversed magnetic fields and failures in electrical components such as amplifiers, fuses, or sensors.

Specify Item Number: 41351

Current & Voltage Output (Internal Isolator):

CE compliant Model SI2284 provides isolated voltage and 0-20mA or 4-20mA output proportional to current. Refer to SI2284 data sheet for detailed specifications.

Requires completed Isolator Worksheet BEN061.

Specify Item Number: 42315

Special OEM Version:

See LKP-OEM supplemental data sheet.

Second Internal Shunt:

Standard system includes one internally mounted shunt. A second internal shunt is available to provide an additional scaled and calibrated millivolt output.

Requires completed Shunt Worksheet BEN055.

Specify Item Number: 28697

Local Digital Display:

Mounted on the surface of the enclosure, to provide local

display of bus currents.

Requires completed DPM worksheet BEN056

Specify Item Number: 41910

Compliance With CE Requirements:

A CE certified version is available including all required components, tags, certifications and documentation. CE compliance may not extend to all options and accessories. Consult factory for determination.

Specify Item Number: 41762

Accessories

Remote Digital Display:

Digital panel meters are available for remote indication of the bus current.

Requires completed DPM Worksheet BEN056.

Specify Item Number: 41910

Extended Burn-In:

Standard systems are operated for 4 hours before final tests and calibration. Extended burn-in periods can be ordered in 24-hour increments, and can be performed with one additional unit.

Specify item number: 99921

Standard Spare Part Package:

Allows swap of major assemblies as well as single components to ensure fast return to operation.

Specify Item Number: 43789

Spare System Components:

Measuring Head - Specify Item Number: 41299 Metering Unit - Specify Item Number: 41174

External Shunt:

Converts system feedback current to low voltage. Refer to Shunt data sheet for detailed specifications. Requires completed Shunt Worksheet BEN055.

Contact DynAmp

Totalizing Shunt:

Totalizes the output of multiple systems. A special assembly is available to properly interconnect many units. Refer to Shunt data sheet for detailed specifications.

Requires completed Shunt Worksheet BEN055.

Contact DynAmp

Custom Head To Meter Unit Cable Length:

Standard systems are supplied with 10 m (33 ft.) of interconnecting cable. Cable lengths of up to 50 m (165 ft.) can be readily provided. Consult factory for lengths greater than 50 m (165 ft.). Specify additional length required in meters

Specify Item Number: 41450

Current & Voltage Output (External Isolator):

CE compliant Model SI2284 provides isolated voltage and 0-20mA or 4-20mA output proportional to current. Refer to SI2284 data sheet for detailed specifications.

Requires completed Isolator Worksheet BEN061.

Specify Item Number: 42315

Suggested Support Services

On-Site Commissioning:

Factory trained technicians and specialized equipment on-site during start-up. **Contact DynAmp**

Annual / Biannual Calibration:

Experienced field service technicians and specially calibrated equipment are available to verify proper operation and calibrate your system to internationally traceable standards,

ensuring the most reliable data for decision making and cross plant comparisons. **Contact DynAmp**

DynAmp, LLC : formerly known as LEM DynAmp, High Current Systems